DAWRA & ALLBREED

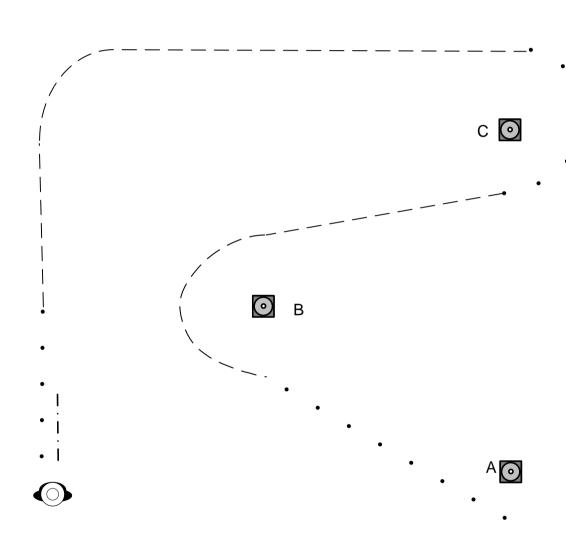
wedstrijd 07 april 2024

PATTERNS

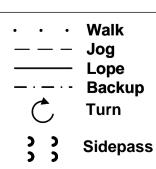




SHOWMANSHIP AT HALTER Walk & Jog SPRING Show 07/04/2024

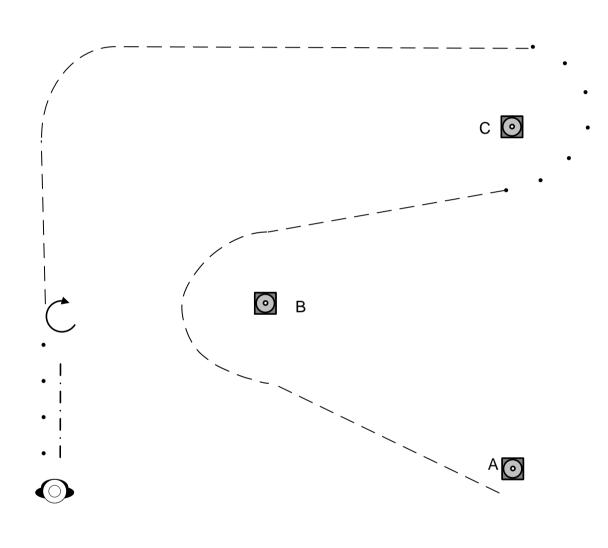


- 1. Walk from A to B
- 2. Jog around B
- 3. At C walk and walk around C then jog
- 4. At the height of B walk and walk to Judge
- 5. Setup
- 6. Inspection
- 7. When dismissed backup 1 horselength

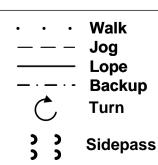




SHOWMANSHIP AT HALTER Beginner SPRING Show 07/04/2024

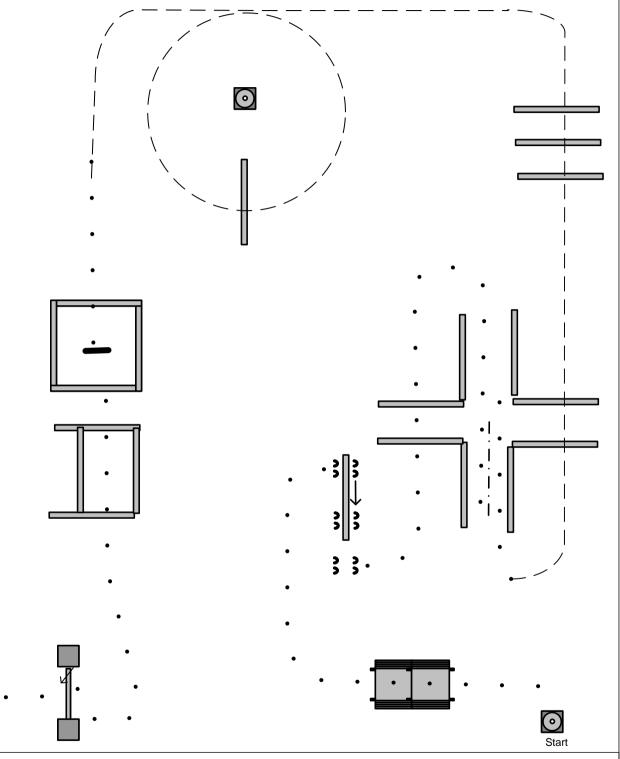


- 1. Start in jog and jog around B
- 2. Break to walk and walk around C
- 3. At C jog as shown
- 4. At the height of B stop and turn 360 right then walk to Judge
- 5. Setup
- 6. Inspection
- 7. When dismissed backup 2 horselengths

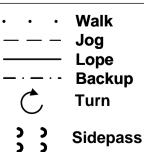




IN HAND TRAIL Walk&Jog SPRING Show 07/04/2024

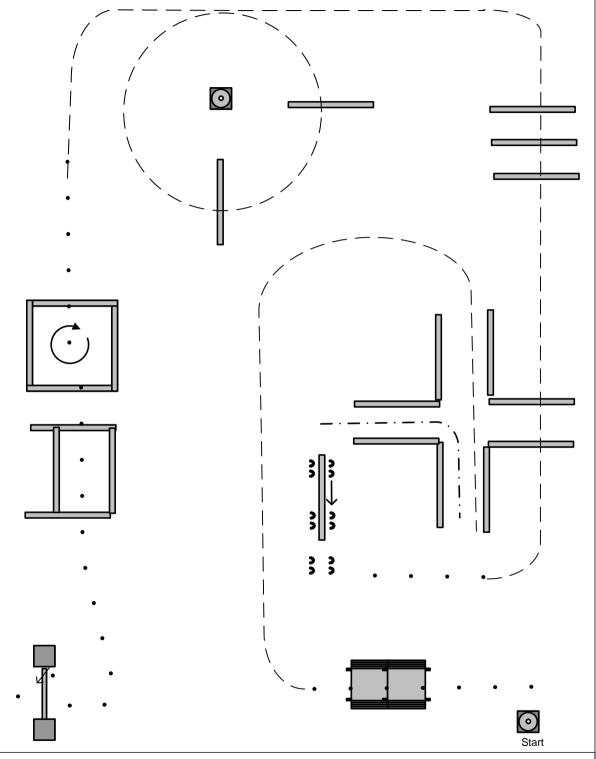


- 1. Walk over bridge
- 2. Continue in walk and sidepass over pole
- 3. Walk over poles of shute and walk in shute
- 4. Backup to halfway of shute and walk out
- 5. Jog over poles of shute
- 6. Continue in jog and jog over poles
- 7. Jog circle over pole
- 8. Before square break to walk, walk in, stop 5 seconds
- 9. Walk out and walk through box
- 10. Walk to gate, open gate (don't close) and walk to finish

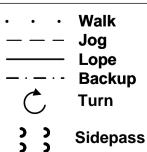




IN HAND TRAIL Beginner SPRING Show 07/04/2024

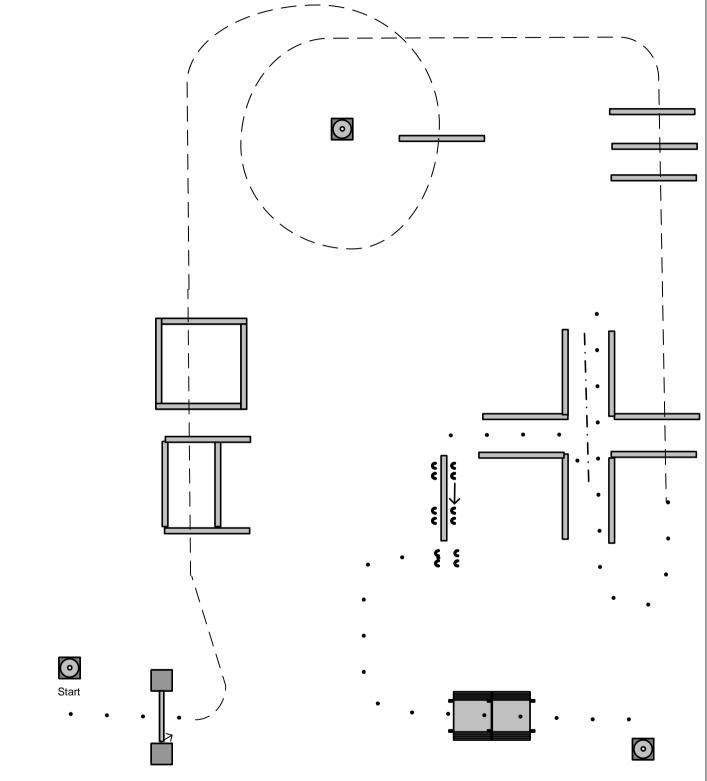


- 1. Walk bridge
- 2. Jog in shute, stop and backup L
- 3. Sidepass over pole then walk and after some passes jog
- 4. Jog over poles of shute
- 5. Jog over poles
- 6. Continue in jog and jog circle over poles
- 7. Back to walk and in square
- 8. Stop in square and make turn 360° right
- 9. Walk out and walk through box
- 10. Walk to gate, work gate and walk to finish

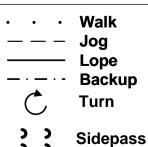




TRAIL Walk & Jog **SPRING Show 07/04/2024**

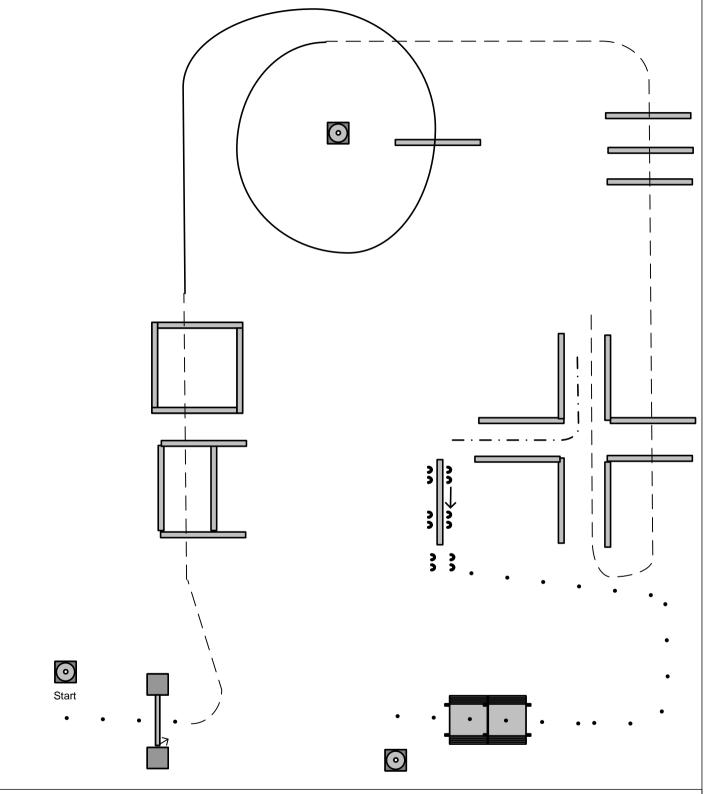


- 1. Open gate, don't close
- 2. Jog through boxes
- 3. Jog circle around cone and over pole
- 4. Jog over 3 poles
- 5. Jog over 2 poles of the shute, break to walk and walk in shute
- 6. Backup, then walk out of shute
- 7. Sidepass over pole
- 8. Walk over bridge to finish

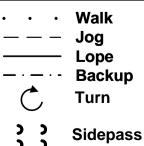




TRAIL Beginner SPRING Show 07/04/2024



- 1. Work gate with left hand
- 2. Jog through boxes
- 3. Lope right lead over pole and around cone
- 4. Break to jog and jog over poles
- 5. Jog over poles and jog in shute
- 6. Backup L
- 7. Sidepass over pole
- 8. Walk over bridge to finish

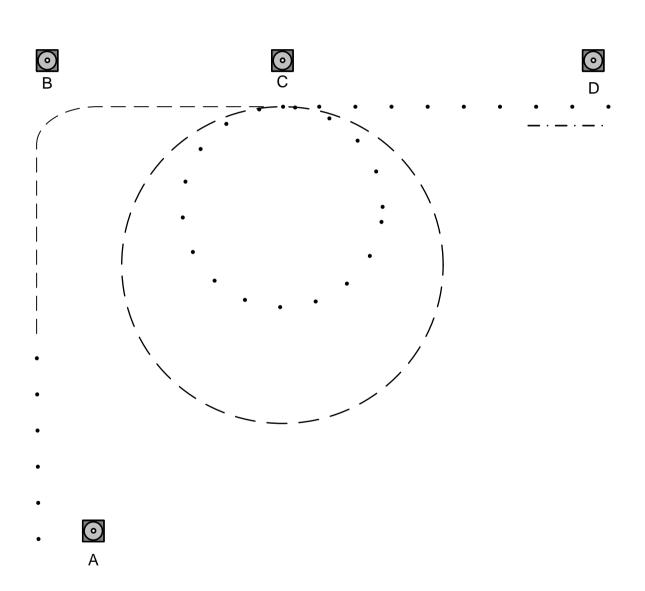


HORSEMANSHIP

WALK & JOG

SPRING Show 07/04/2024





- 1. Walk from A to halfway between A and B
- 2. Jog to C
- 3. At C jog large circle
- 4. Back at C walk smal circle
- 5. Back at C walk to D
- 6. At D stop 5 seconds
- 7. Backup and stop

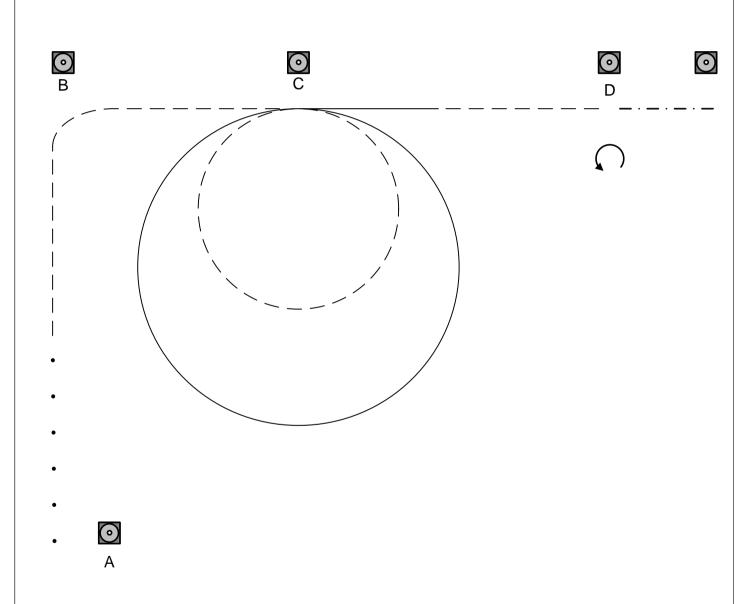
•••••	Walk
	Jog
	Lope
<u> </u>	Backup
3 1 3	Sidepass

HORSEMANSHIP

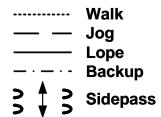
BEGINNER

SPRING Show 07/04/2024



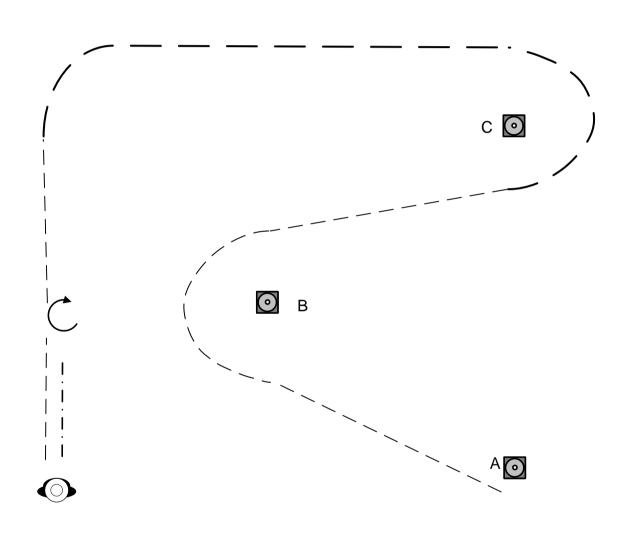


- 1. Walk from A to halfway between A and B
- 2. Jog to C
- 3. At C jog small circle right
- 4. Back at C lope large circle in right lead
- 5. Back at C continue lope to halfway between C and D
- 6. Jog to D
- 7. At D Stop, turn 180° (1/2) left and backup

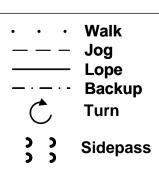




SHOWMANSHIP AT HALTER Amateur/Open SPRING Show 07/04/2024

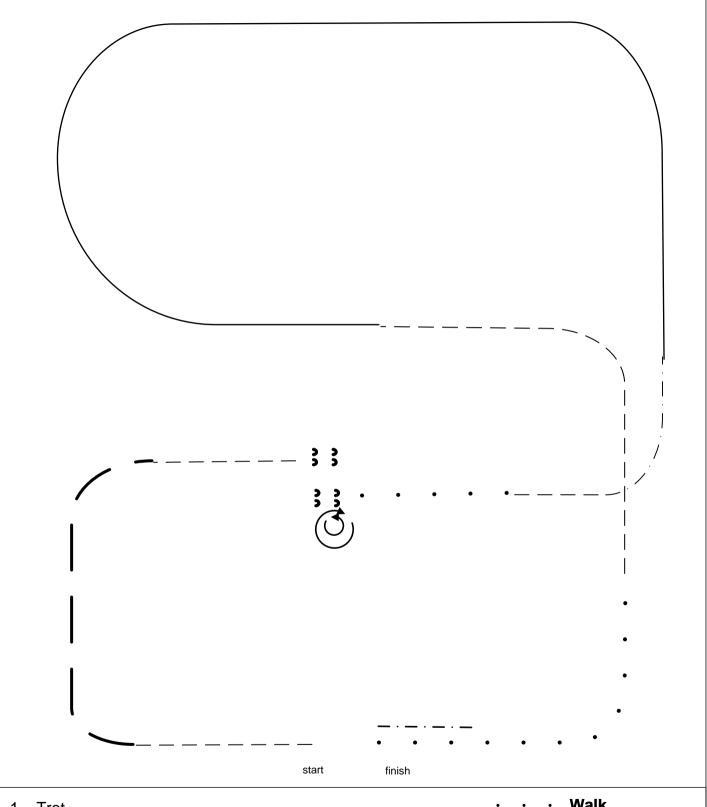


- 1. Start in jog and jog around B
- 2. At C extend the jog as shown
- 3. At height of C back to normal jog
- 4. At the height of B stop and turn 360 R then jog to Judge
- 5. Setup
- 6. Inspection
- 7. When dismissed backup 2 horselengths

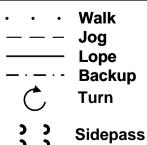




RANCH RIDING Beginner SPRING Show 07/04/2024

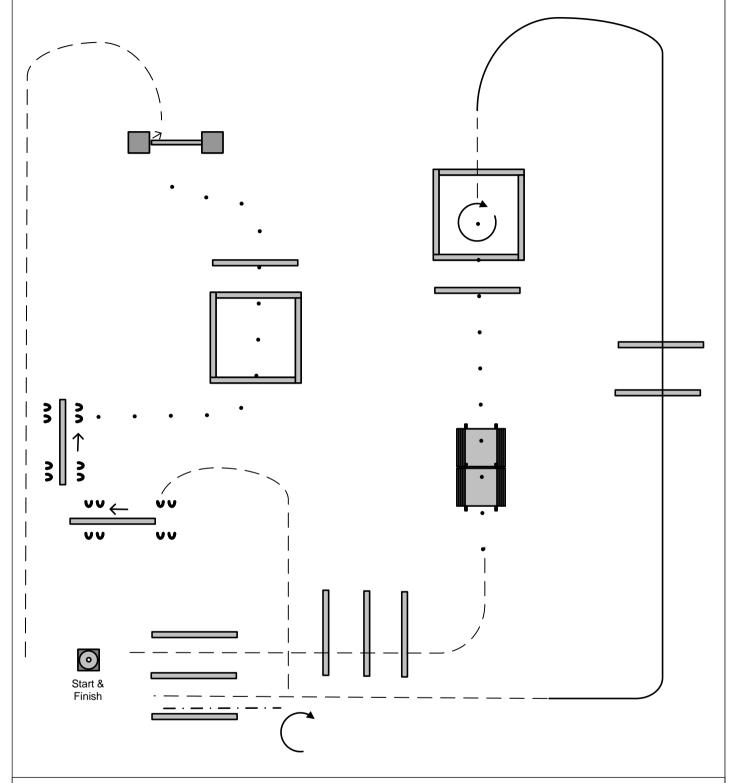


- 1. Trot
- 2. Extended trot
- 3. Trot
- 4. Stop and sidepass right
- 5. Turn 360° each direction (either way first)
- 6. Walk, trot
- 7. Lope left lead
- 8. Trot
- 9. Walk
- 10. Stop and Backup

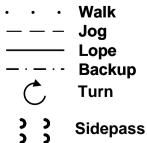




RANCH TRAIL Beginner SPRING Show 07/04/2024

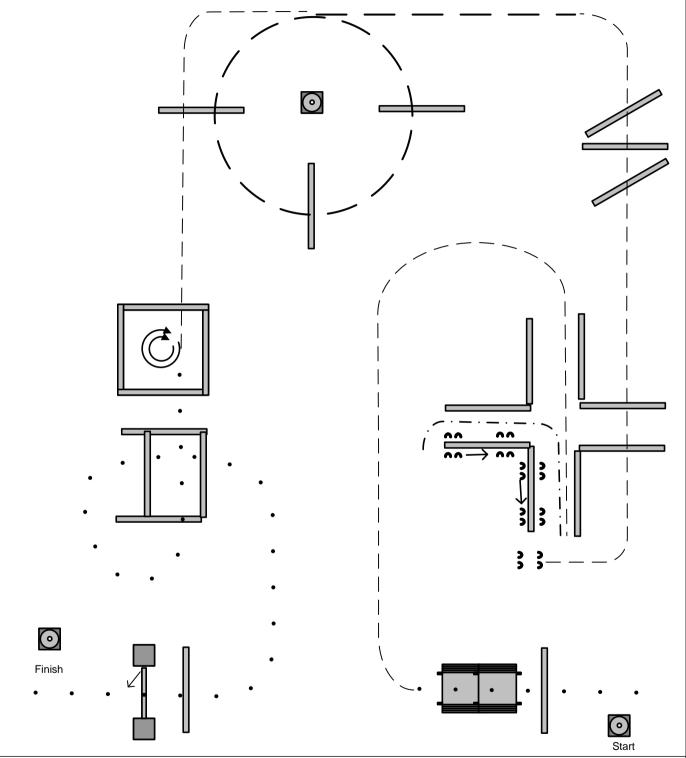


- 1. Trot between logs and over logs to bridge
- 2. Walk over bridge
- 3. Walk over log and in square
- 4. Stop and turn 360° right, then trot out
- 5. Lope right lead over logs, back to trot and trot in shute
- 6. Backup and turn 90° (1/4) right
- 7. Trot to logs and sidepass as shown
- 8. Walk through square and walk over log to gate
- 9. Work gate
- 10. Trot to finish

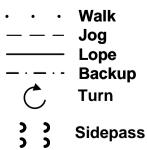




IN HAND TRAIL Amateur/Open SPRING Show 07/04/2024

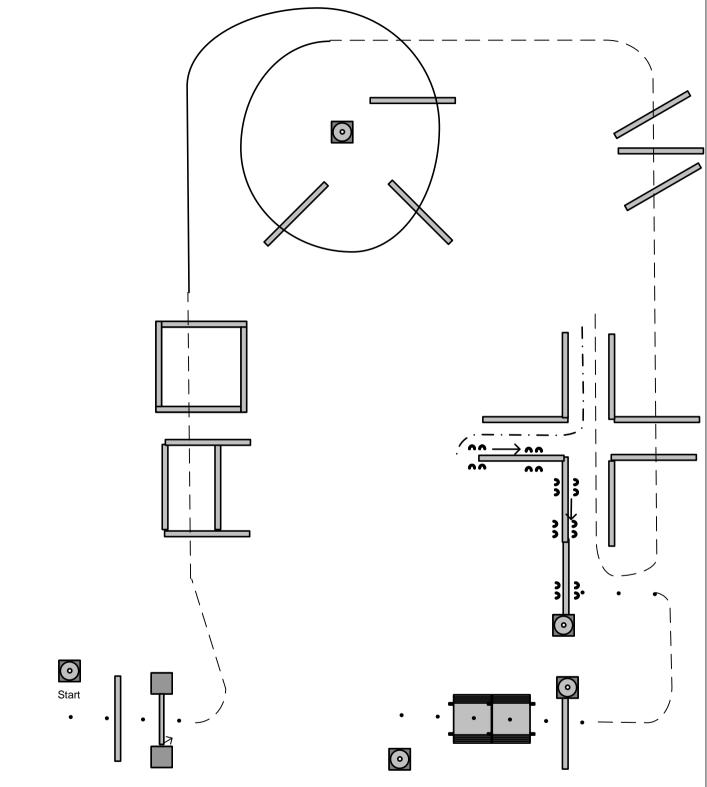


- 1. Walk over pole and bridge
- 2. Jog in shute and backup L
- 3. Sidepass over 2 poles then jog
- 4. Jog over poles of shute
- 5. Jog over irregular poles
- 6. Extend the jog and jog circle over poles
- 7. Back to normal jog and jog over pole and in square
- 8. Stop in square and make 2 full turns right
- 9. Walk out and walk circle through box
- 10. Walk over pole, work gate and walk to finish

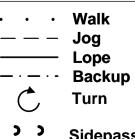




TRAIL Amateur/Open SPRING Show 07/04/2024



- 1. Walk over pole and work gate with left hand
- 2. Jog through boxes
- 3. Lope right lead over poles and around cone
- 4. Break to jog and jog over irregular poles
- 5. Jog over poles and jog in shute
- 6. Backup L
- 7. Sidepass over poles (last pole elevated on 1 side)
- 8. Step over pole, walk and then jog
- 9. Back to walk and walk over pole and bridge to finish



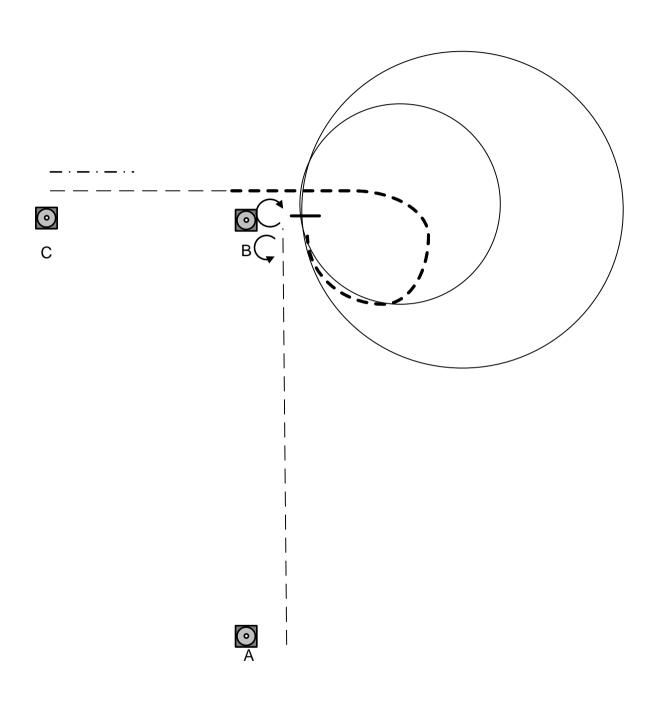
Sidepass

HORSEMANSHIP

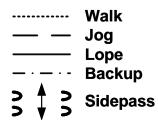
AMATEUR/OPEN

SPRING Show 07/04/2024



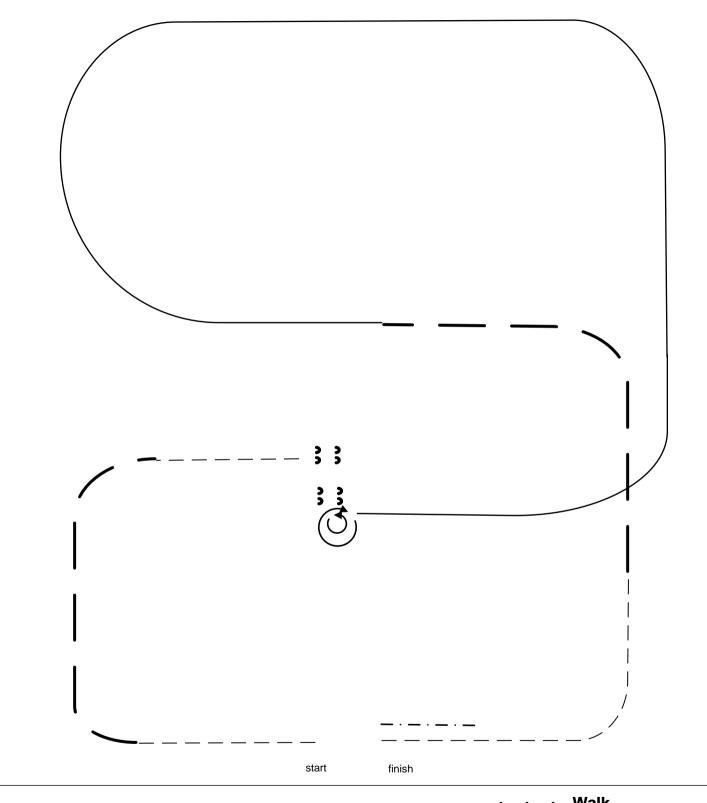


- 1. Jog from A to B
- 2. Stop at B and perform 180° (1/2) turn left
- 3. Lope large faster circle left on left lead
- 4. (simple) leadchange lope small slower circle left on right lead
- 5. Stop and turn 360° right
- 6. Extended jog in a circle, back to normal jog to C
- 7. At C backup 1 horselength

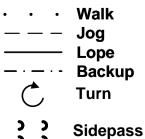




RANCH RIDING Amateur/Open SPRING Show 07/04/2024



- 1. Trot
- 2. Extended trot
- 3. Trot
- 4. Stop and sidepass right
- 5. Turn 360° each direction (either way first)
- 6. Lope left lead
- 7. Extended trot
- 8. Trot
- 9. Stop and Backup





SPONSOREN

DAWRA & Allbreed show 07 april 2024

Soul-mate Nutrition
Soraya's Boutique
Michelle's dierportretten
Evegraphy
Angela Bach
Western Rider Magazine
Rollback Store
Kifrahorse
Arabian Horse Shop
Heltie Horse